

Tutorial for Personalized 8.5" X 11" Hardcover Photo Book with Durable Hardcover Lay-Flat

 Download and install the HP Photo Creations software.
 http://www.hp.com/global/us/en/consumer/digital_photography/free/software/photo-creations.html (available for PC and Mac version)

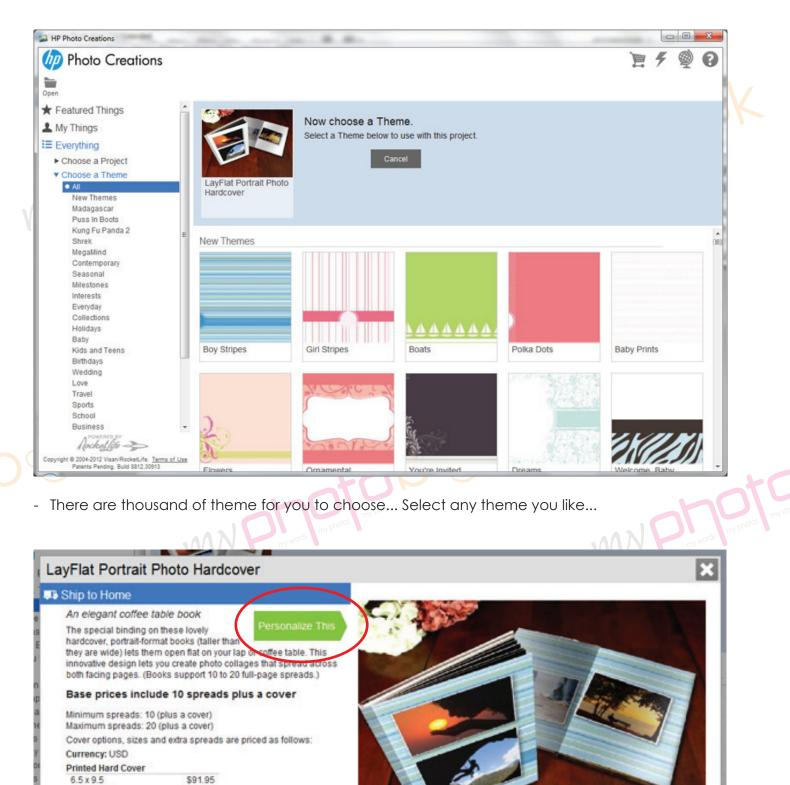


Next download and install the doPDF software for printing pdf format. http://www.dopdf.com

 Open the HP Photo Creations software; select the region icon on the top right; by default is Region: Malaysia. (Photo A). Choose **United States**, click OK button.
 It will ask you to start over again. Click the **"Start Over"** button. (Photo C)







 8.5 x 12.5
 \$102.95

 Options
 6.5 x 9.5 - Extra Spread
 \$4.95 ea.

 8.5 x 12.5 - Extra Spread
 \$6.25 ea.
 \$6.125 ea.

 Ships in 7 business days
 \$4.95 ea.
 \$6.25 ea.



Click on the "**Personalize This**" button.

-	- de la				1		6		x	1
						1	Ŧ	Ð	0	
	Home	Add Photos	Layout Options	Cover Photos		Continue				
			Lo	ad Photos Fron	n:					5
				L 8						
			-		(2.35)					
			My Comput	er Onl	ine Library					
				\geq						
					"My Compute	r " button			1	1

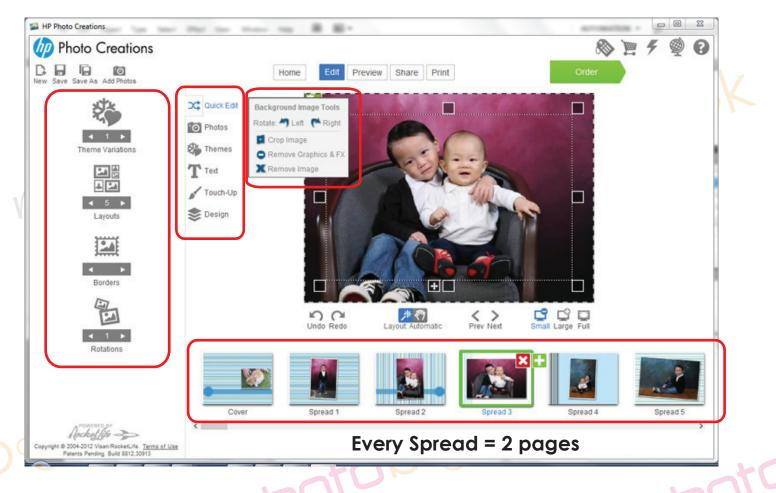
- Click **"My Computer"** button and upload the photo you wish to insert in the photobook. Then click the "continue" button.

HP Photo Creations	Same for the same of the same	
Photo Creations		- <i>4</i> 👰 🕢 - 1
	Home Add Photos Layout Options Cover Photos	Continue
P	Layout Options for LayFlat Boo	pk Int Dro.
	Automatic 🧚 🖑 Manual	17 sproads
	Create layouts for:	17 spreads
	Average Photos per spiration 1 Minimum spreads (*guired, 11	
	Select at least 11 photos to create required a	"Automatic" & "Manual"
		button
	6 photos selected Select None	elect All
	26 October, 2009 - 27 February, 2011	
	IMG_1199 IMG_1206 IMG_1209	MG_1211
	MG_1214MG_2255	
POWERED BY		
Copyright © 2004-2012 Visan/RocketLife. Terms of Use Patients Pending. Build 8812,30913		
AND words my photos my s		undige unit by photos unit story

You can choose either one of the layout option "Automatic" & "Manual" for photobook.
One spread = 2 pages of the photobook.
Click "Continue" button to go to next level.



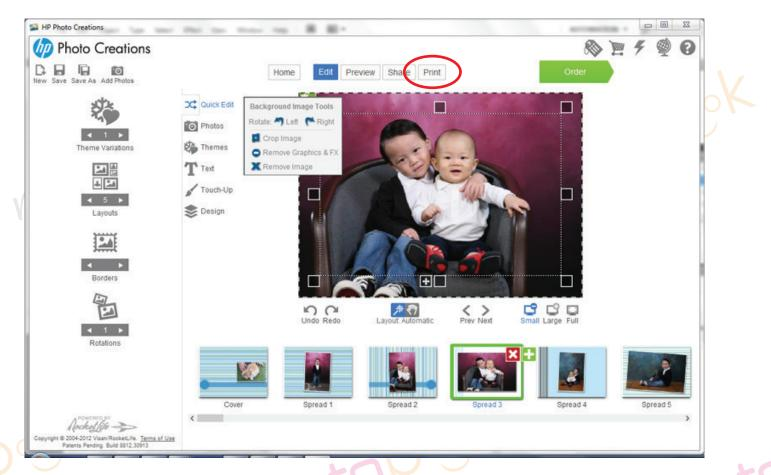
- Click the "Edit" button to edit the layout.



my words (my photos) (my story

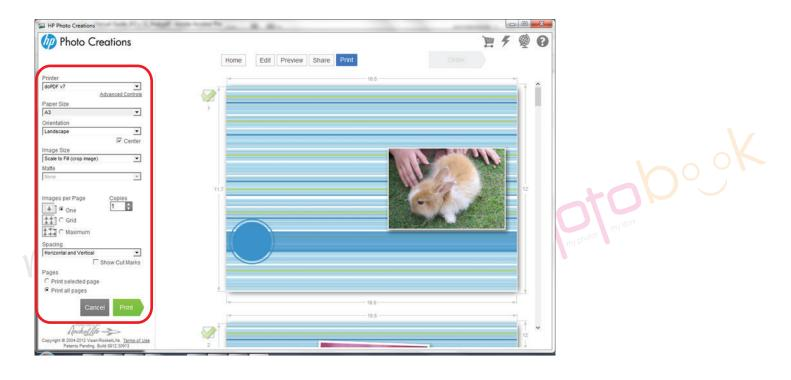
- You may change the layout, design, rotation, themes, text etc.
- 36 Pages Personalized 8.5" X 11" Stylist Layflat Hardcover = 1 cover + 17 spreads

my words my photos my story



- Once you had finished the layout of the photobook... please save the photobook for editing later or anytime.
- Please click "**Print**" button to print the file in PDF format once you are happy with the layout of the phobook.

Pls select the spec as below
 Printer : doPDF v7 (pls download & install from www.dopdf.com);
 Paper : A3 (11.7 x 16.5) ;
 Orientation : Landscape ;
 Image Size : Scale to Fill (crop image)
 Pages: Print all pages



0	doPDF - Save PDF file								
	Need more features? Click here!								
1	File name: D:\ALL-DATA\USER\Documents\RocketLife doc.pdf Browse								
	Always use this folder								
	Embed fonts	🔿 Small file	•	High quality im	ages				
ſ	Stay on top	(ок	Cancel	Help				
Want to create private profiles? You can do it with novaPDF.									
	With novaPDF Pro you can define different profiles for future use, each with its own settings for page size, resolution, compression, fonts, document info, security, save settings and others. Try it now:								
	http://www.novapdf.com				< >				

- Name and save the file as you wish by clicking the "Browse..." button.
- Select the "High quality images".
- Click "OK" button.
- It will save the file in pdf format.
- Once done, you can email the file to for groupon voucher, please email to alexwee@myphotobook.my for livingsocial voucher, please email to jasmine@myphotobook.my

There are few option:

- by email
- burn the file to CD and send to us by courier
- through website... https://www.wetransfer.com or any site as you wish...
- We recommend you send the file to us through website... https://www.wetransfer.com
- Pls email the detail to us include:
 - Name
 - Address & contact number
 - E-mail Address
 - Choice of pick-up (USJ 19, Subang Jaya or Taman Maluri, Cheras) or delivery
 - Matte or Gloss lamination
 - Voucher Serial and Security or Redemption Code number.